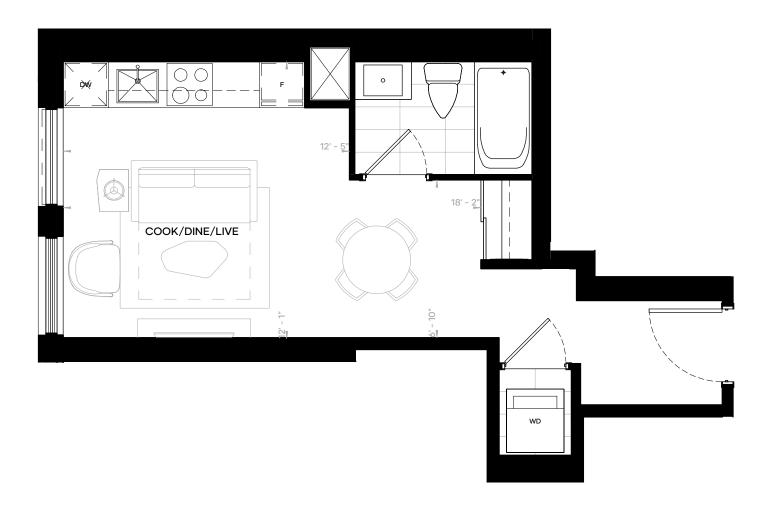


Residence SA

Floor 14-40 Studio 1 Bath 360 Sf



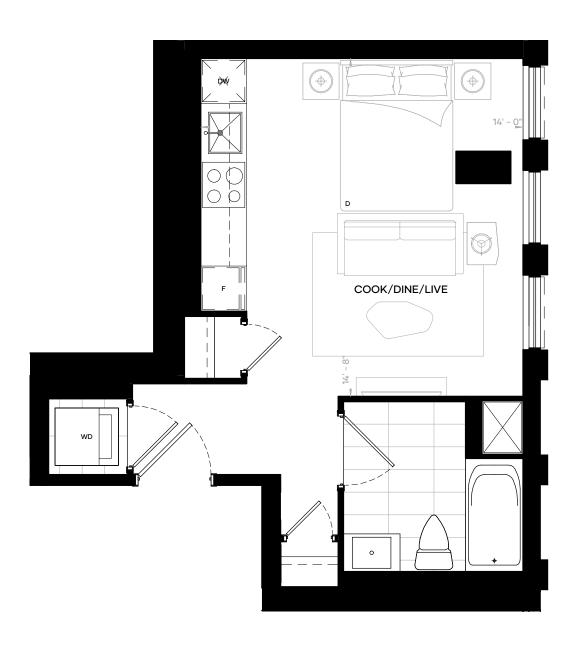
RICHMOND ST. E.

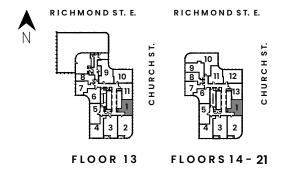




Residence SC(BF)

Floors 13-21 Studio 1 Bath 415 Sf

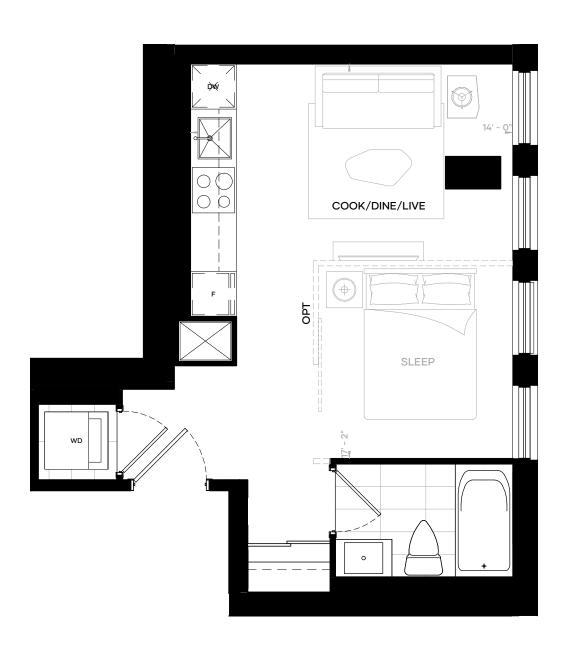






Residence SD

Floors 22-40 Studio 1 Bath 415 Sf



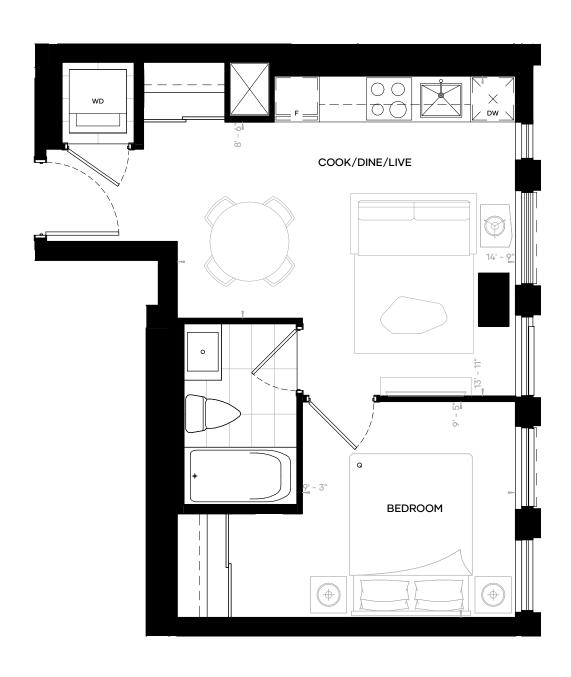


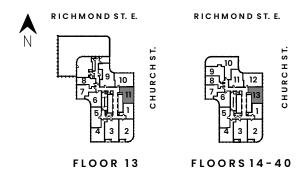
FLOORS 22 - 40



Residence 1B

Floors 13-40 1 Bedroom 1 Bath 465 Sf

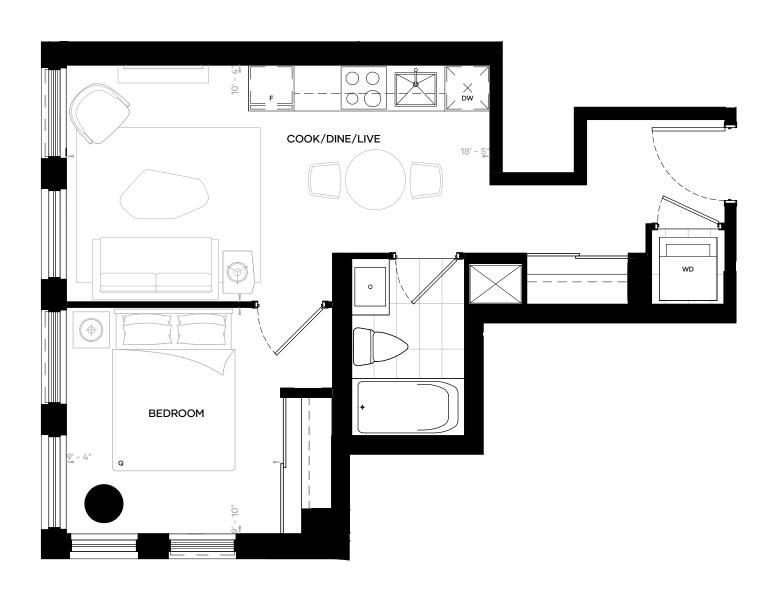


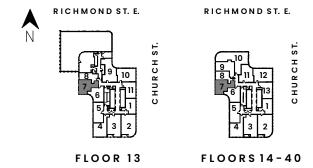




Residence 1C

Floors 13-40 1 Bedroom 1 Bath 470 Sf



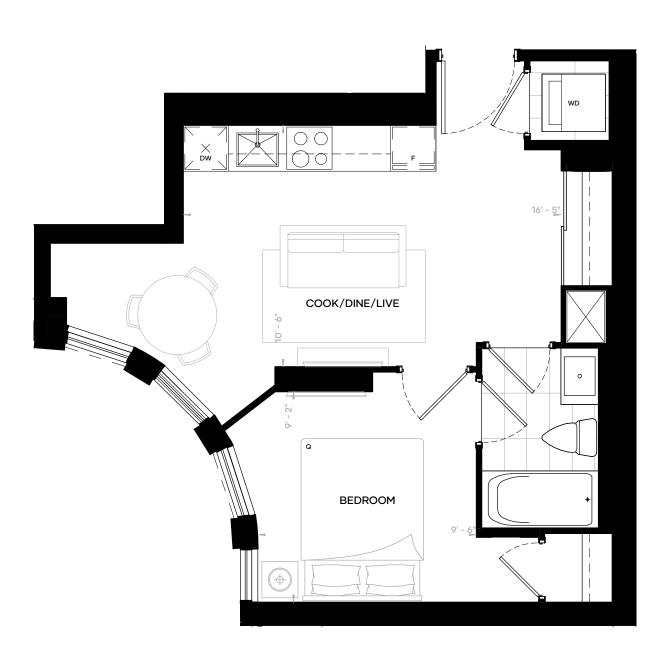


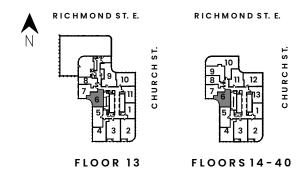
Any and all sizes and/or specifications are expressly subject to change without notice, and any stated areas and/or dimensions shown on any floorplan are approximate only, and are subject to normal construction variances. Actual usable floor space may vary from any stated or depicted floor area, and any floor area calculations so stipulated shall be measured or determined in accordance with the Home Construction Regulatory Authority's directive (namely, from the centre line of any demising or party wall(s) separating one dwelling unit from another, to the exterior surface of all exterior walls, and to the exterior surface of the corridor wall enclosing and abutting the dwelling unit, less any areas that are open from one floor to the next that are not associated with stairs, and shall exclude any balcony or terrace area appurtenant thereto). The loyout of the suite may be reversed depending on the location of the unit within the project. Any furniture depicted is for illustration purposes only, and does not necessarily reflect the electrical plan of the unit. The exterior windows of this Condominium (including glass balcony railings, if any) on any or all of the levels of this Condominium (particularly the windows situate directly above any open landscaped terrace or other landscaped area) may contain or comprise special bird-friendly glazing. All illustrations are reflective of the artist's concept only. E. & O. E. [2022-01-14].



Residence 1D

Floors 13-40 1 Bedroom 1 Bath 480 Sf



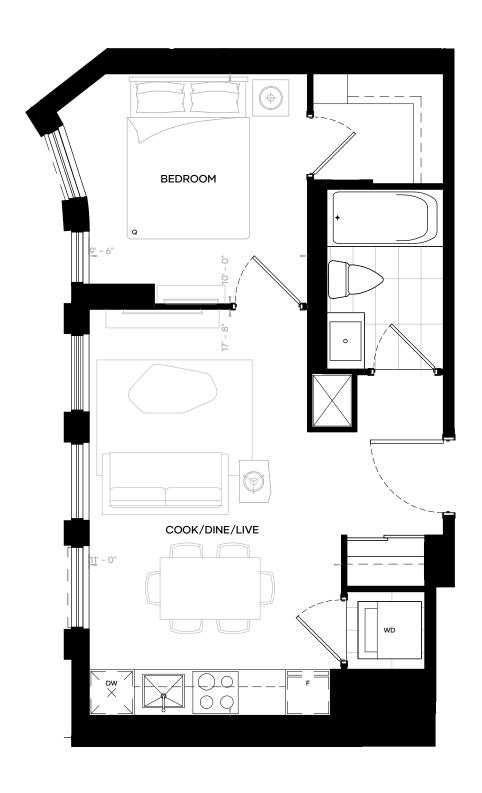


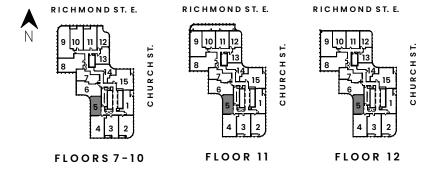
Any and all sizes and/or specifications are expressly subject to change without notice, and any stated areas and/or dimensions shown on any floorplan are approximate only, and are subject to normal construction variances. Actual usable floor space may vary from any stated or depicted floor area, and any floor area calculations so stipulated shall be measured or determined in accordance with the Home Construction Regulatory Authority's directive (namely, from the centre line of any demising or party wall(s) separating one dwelling unit from another, to the exterior surface of all exterior walls, and to the exterior surface of the corridor wall enclosing and abutting the dwelling unit, less any areas that are open from one floor to the next that are not associated with stairs, and shall exclude any balcony or terrace area appurtenant thereto). The layout of the suite may be reversed depending on the location of the unit within the project. Any furniture depicted is for illustration purposes only, and does not necessarily reflect the electrical plan of the unit. The exterior windows of this Condominium (including glass balcony railings, if any) on any or all of the levels of this Condominium (particularly the windows situate directly above any open landscaped terrace or other landscaped area) may contain or comprise special bird-friendly glazing. All illustrations are reflective of the artist's concept only. E. & O. E. [2022-01-14].



Residence 1E

Floors 7-12 1 Bedroom 1 Bath 495 Sf

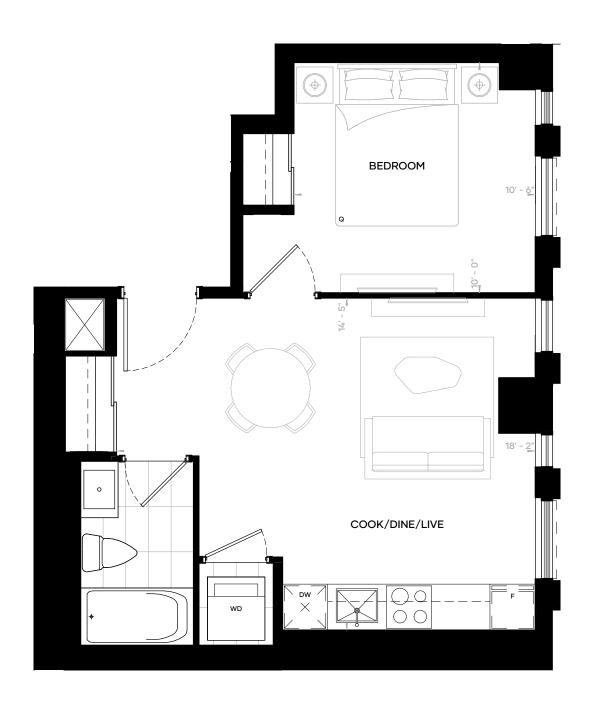


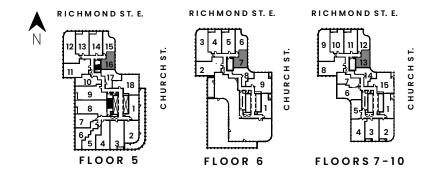




Residence 1G

Floors 5-10 1 Bedroom 1 Bath 500 Sf



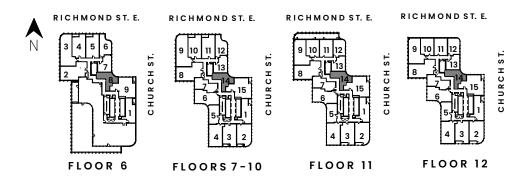




Residence 1H

Floors 6-12 1 Bedroom 1 Bath 505 Sf

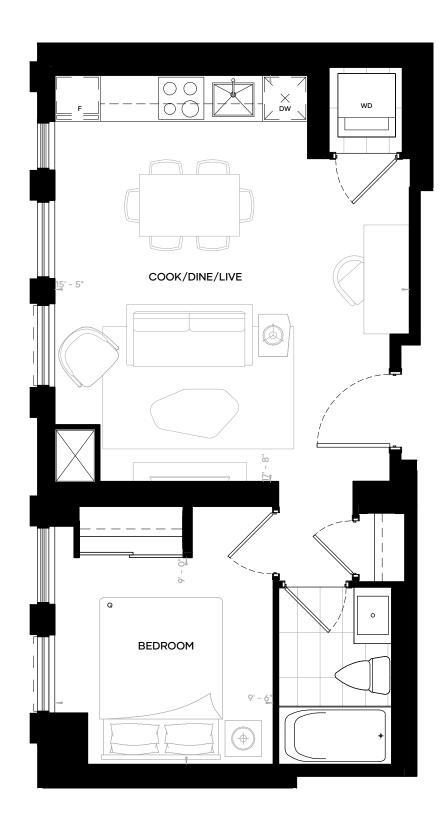


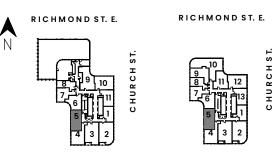




Residence 1J

Floors 13-40 1 Bedroom 1 Bath 520 Sf





FLOOR 13



Residence 1K

Floors 14-40 1 Bedroom 1 Bath 520 Sf

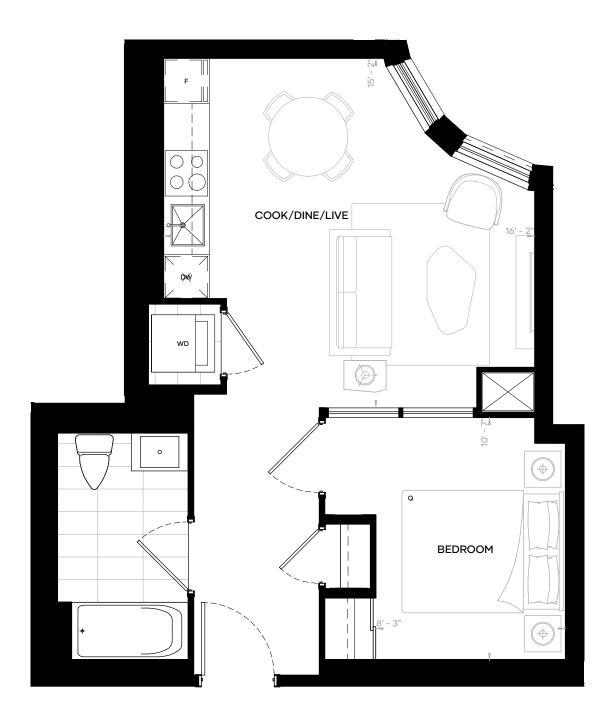






Residence 1L(BF)

Floors 14-40 1 Bedroom 1 Bath 545 Sf

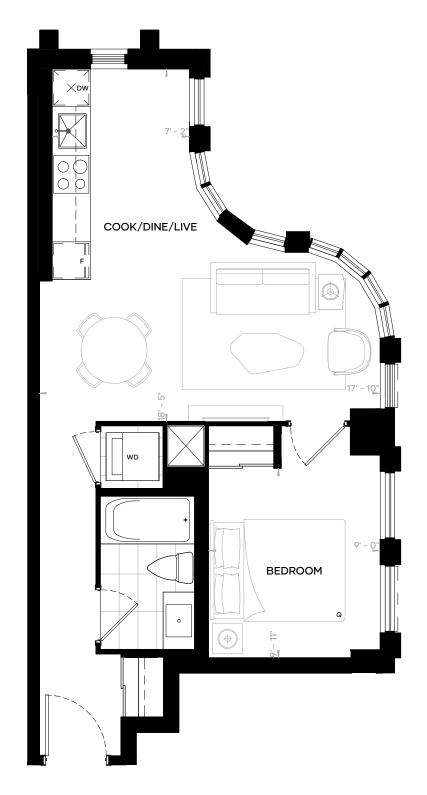


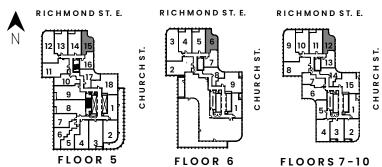




Residence 1M

Floors 5-10 1 Bedroom 1 Bath 550 Sf

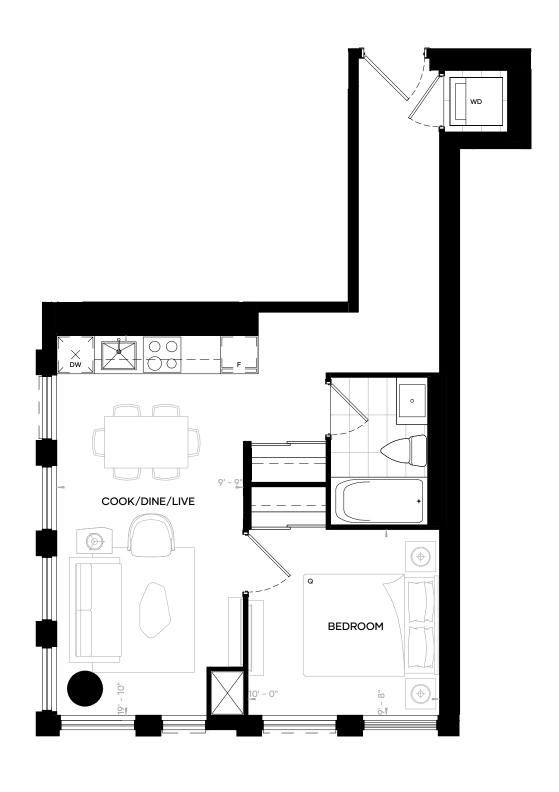


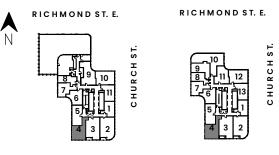




Residence 1N

Floors 13-40 1 Bedroom 1 Bath 565 Sf



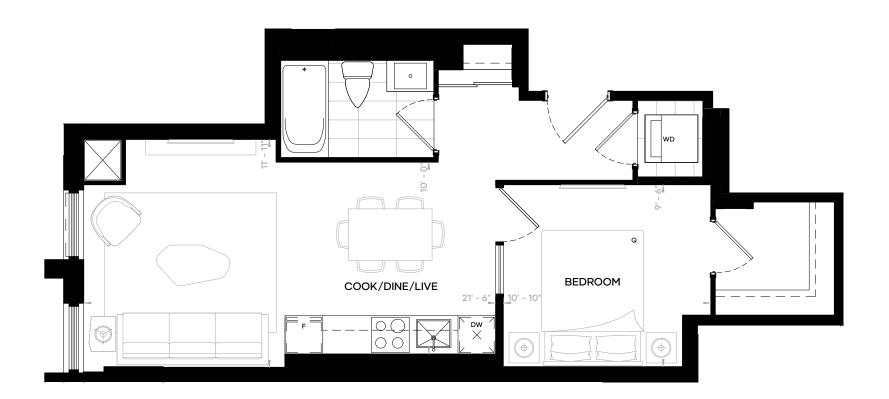


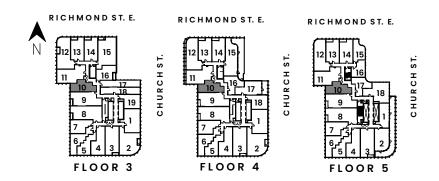
FLOOR 13



Residence 1P

Floors 3-5 1 Bedroom 1 Bath 570 Sf



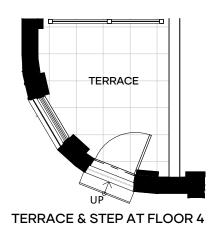




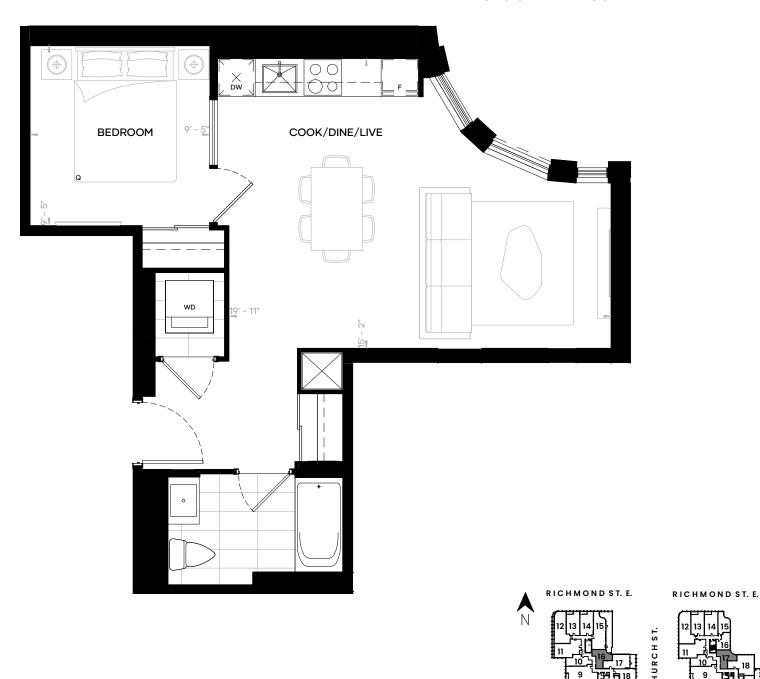
Residence IQ(BF)

Floors 4-5 1 Bedroom 1 Bath 580 Sf

Terrace 55 Sf



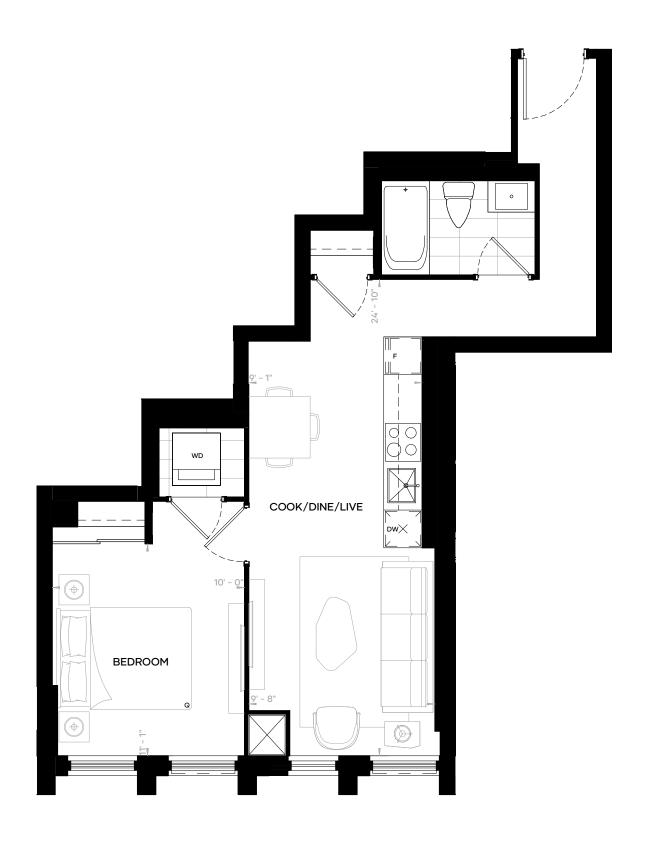
FLOOR

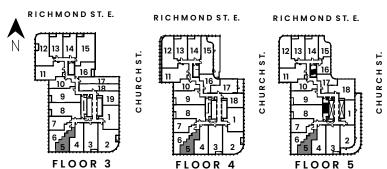




Residence 1R

Floors 3-5 1 Bedroom 1 Bath 590 Sf

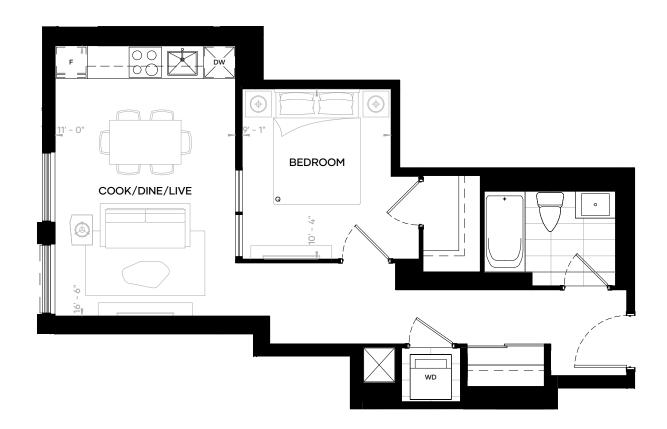


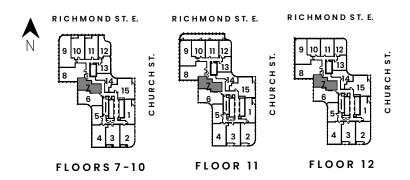




Residence 1S

Floors 7-12 1 Bedroom 1 Bath 590 Sf



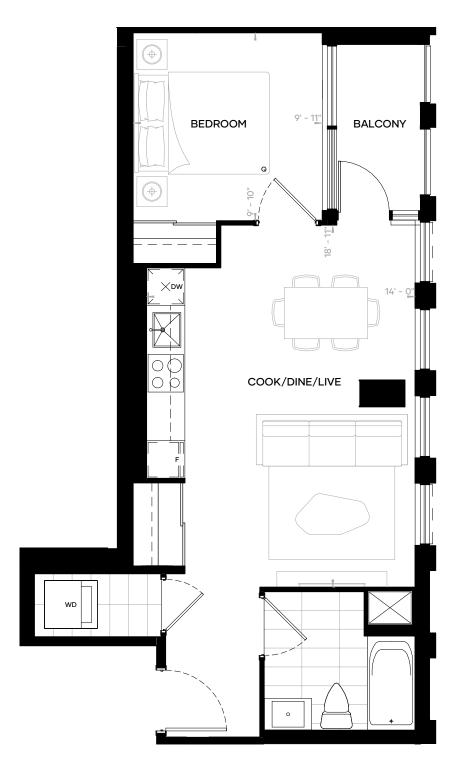





Residence IT(BF)

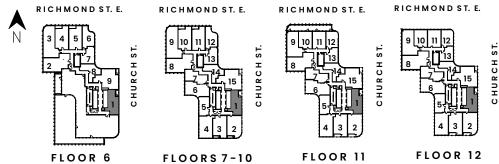
Floors 6-12 1 Bedroom 1 Bath 610 Sf

Balcony 30 Sf





BALCONY & STEP AT FLOOR 6

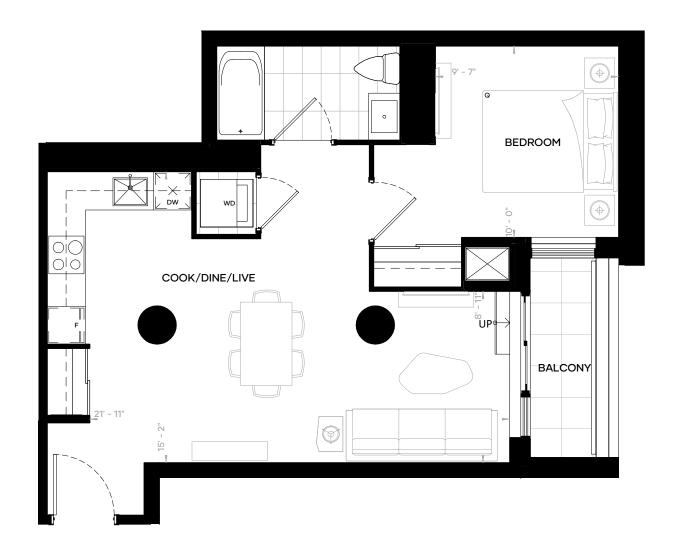


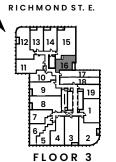


Residence IV(BF)

Floor 3 1 Bedroom 1 Bath 625 Sf

Balcony 35 Sf

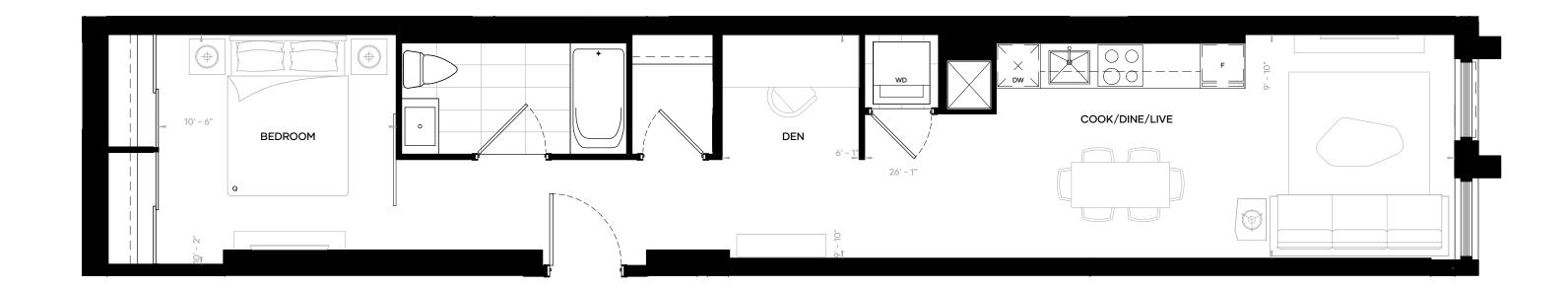






Residence ID+D(BF)

Floor 3 1 Bedroom + Den 1 Bath 675 Sf

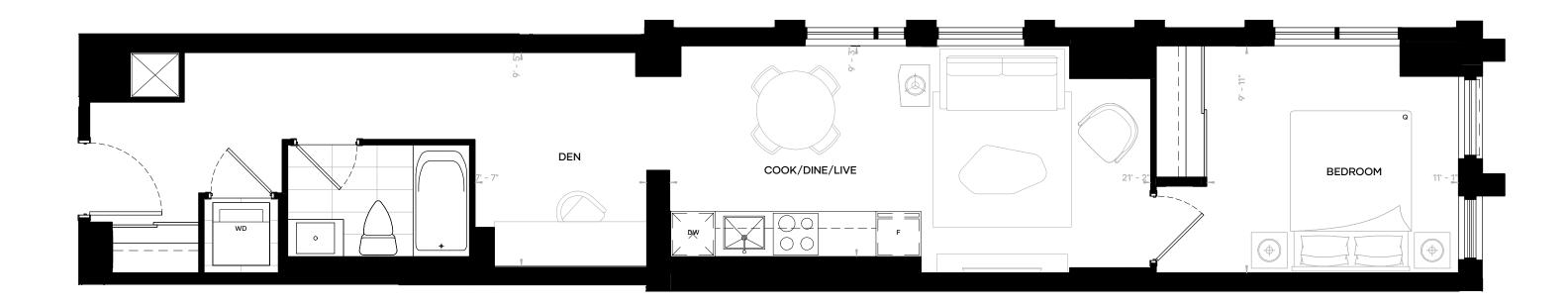






Residence 1E+D

Floor 3 1 Bedroom + Den 1 Bath 680 Sf



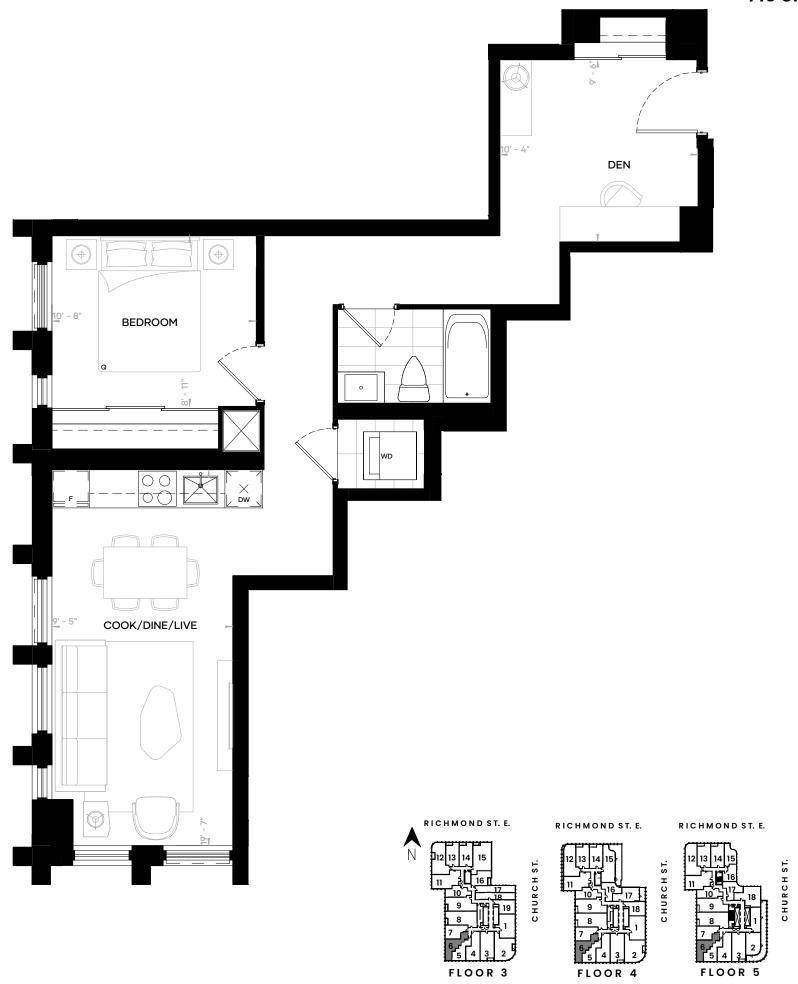




Residence 1F+D

Floors 3-5 1 Bedroom + Den

1 Bath 710 Sf

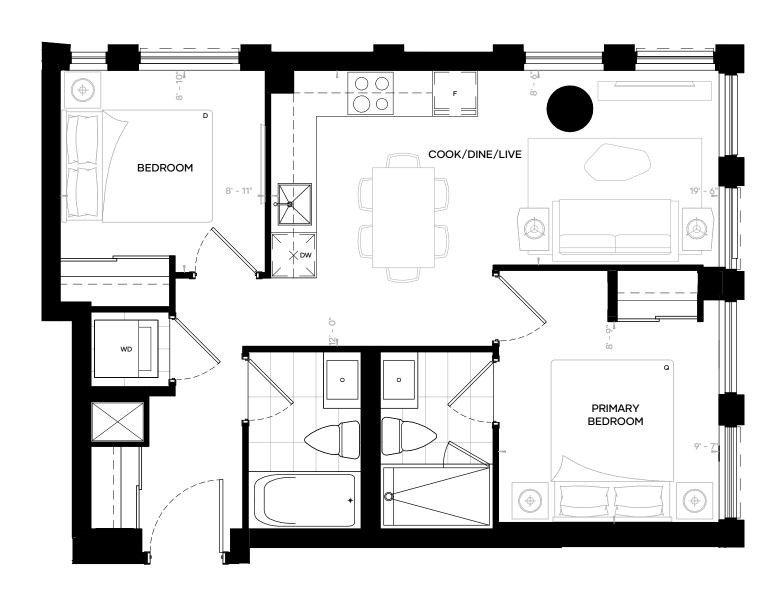


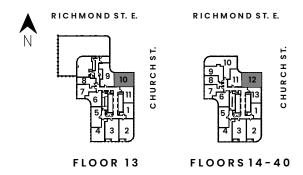
Any and all sizes and/or specifications are expressly subject to change without notice, and any stated areas and/or dimensions shown on any floorplan are approximate only, and are subject to normal construction varian Any and all sizes and/or specifications are expressly subject to normal construction variances. Actual usable floor space may vary from any stated or depicted floor area, and any floor area calculations so stipulated shall be measured or determined in accordance with the Home Construction Regulatory Authority's directive (namely, from the centre line of any demising or party wall(s) separating one dwelling unit from another, to the exterior surface of all exterior walls, and to the exterior surface of the corridor wall enclosing and abutting the dwelling unit, less any areas that are open from one floor to the next that are not associated with stairs, and shall exclude any balcony or terrace area appurtenant thereto). The layout of the suite may be reversed depending on the location of the unit within the project. Any furniture depicted is for illustration purposes only, and does not necessarily reflect the electrical plan of the unit. The exterior windows of this Condominium (including glass balcony railings, if any) on any or all of the levels of this Condominium (particularly the windows situate directly above any open landscaped terrace or other landscaped area) may contain or comprise special bird-friendly glazing. All illustrations are reflective of the artist's concept only. E. & O. E. [2022-01-14].



Residence 2A

Floors 13-40 2 Bedrooms 2 Baths 625 Sf



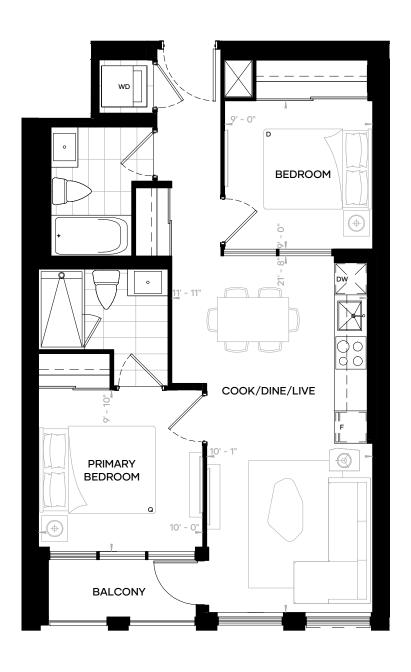


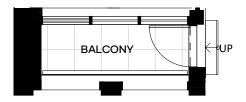


Residence 2B

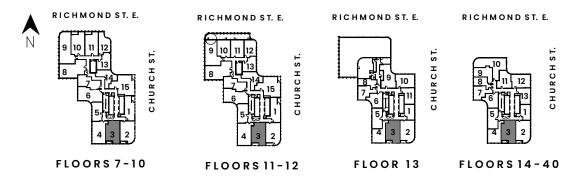
Floors 7-40 2 Bedrooms 2 Baths 705 Sf

Balcony 30 Sf





BALCONY & STEP AT FLOOR 7

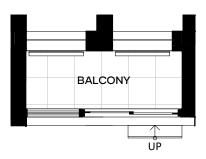




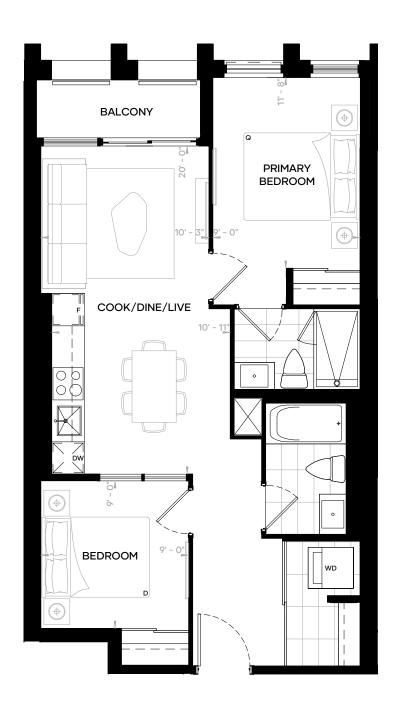
Residence 2C

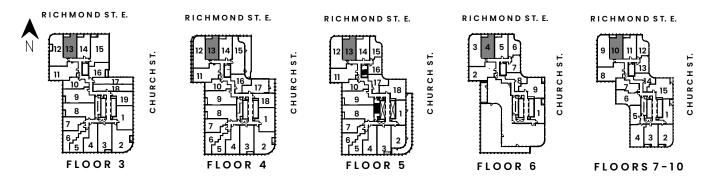
Floors 3-10 2 Bedrooms 2 Baths 705 Sf

Balcony 30 Sf



BALCONY & STEP AT FLOOR 3



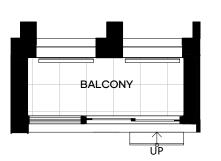




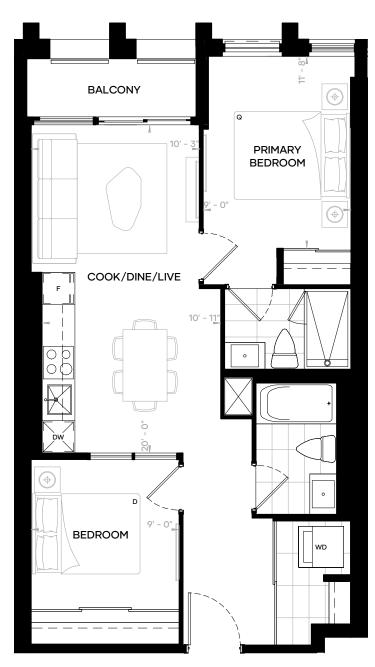
Residence 2D

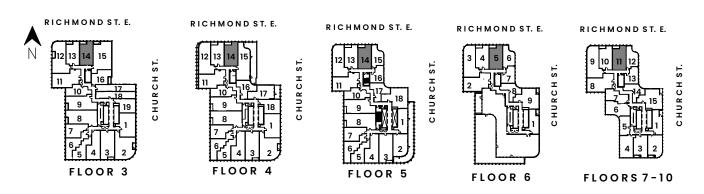
Floors 3-10 2 Bedrooms 2 Baths 715 Sf

Balcony 35 Sf



BALCONY & STEP AT FLOOR 3

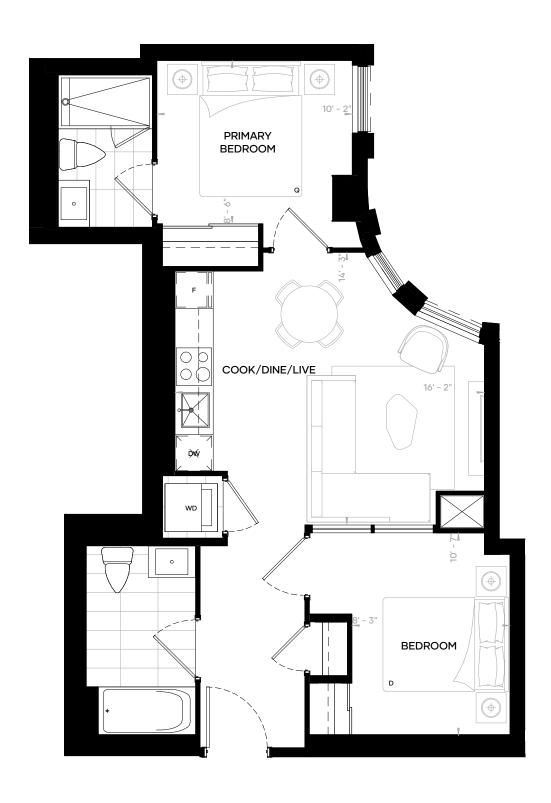


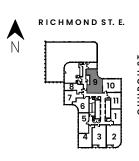




Residence 2E(BF)

Floor 13 2 Bedrooms 2 Baths 715 Sf





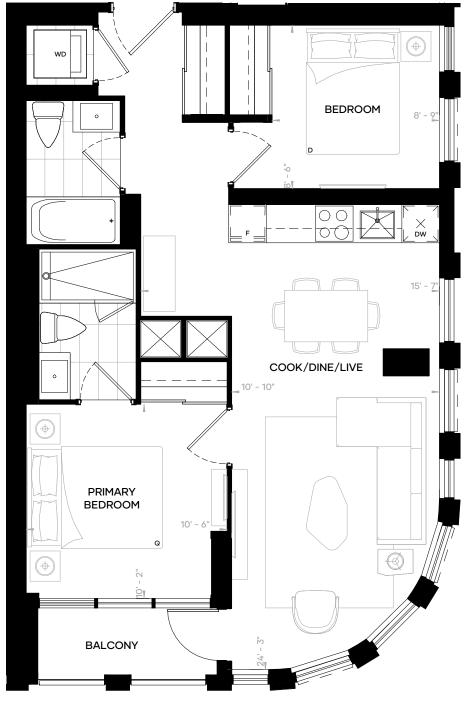
FLOOR 13

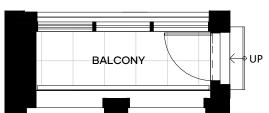


Residence 2F

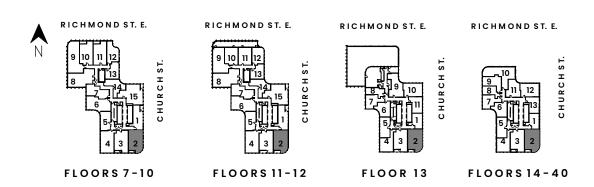
Floors 7-40 2 Bedrooms 2 Baths 745 Sf

Balcony 30 Sf





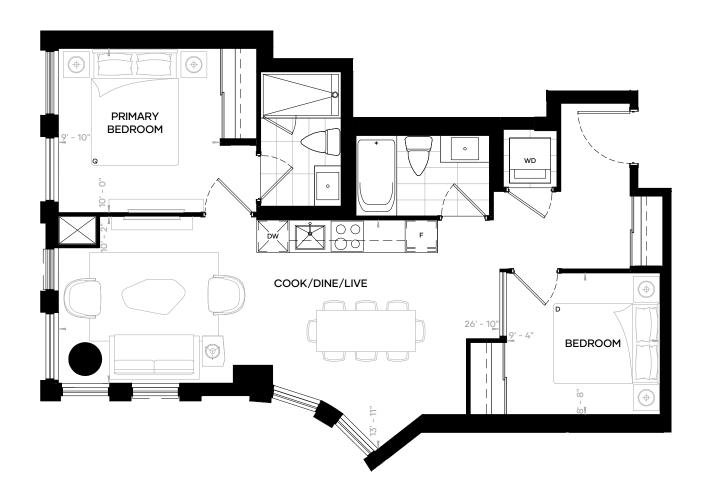
BALCONY & STEP AT FLOOR 7

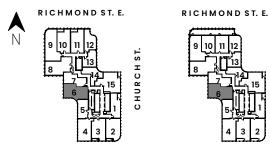




Residence 2J

Floors 7-12 2 Bedrooms 2 Baths 775 Sf





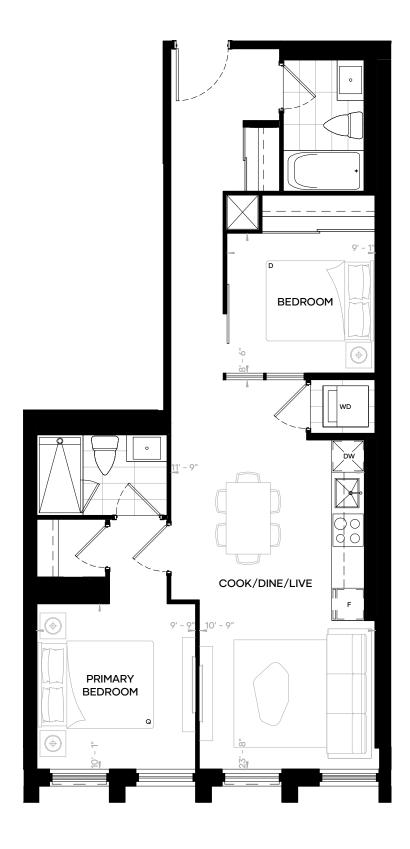
FLOORS 7-10

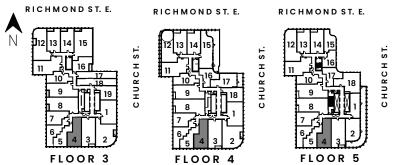
FLOORS 11-12



Residence 2L

Floors 3-5 2 Bedrooms 2 Baths 800 Sf

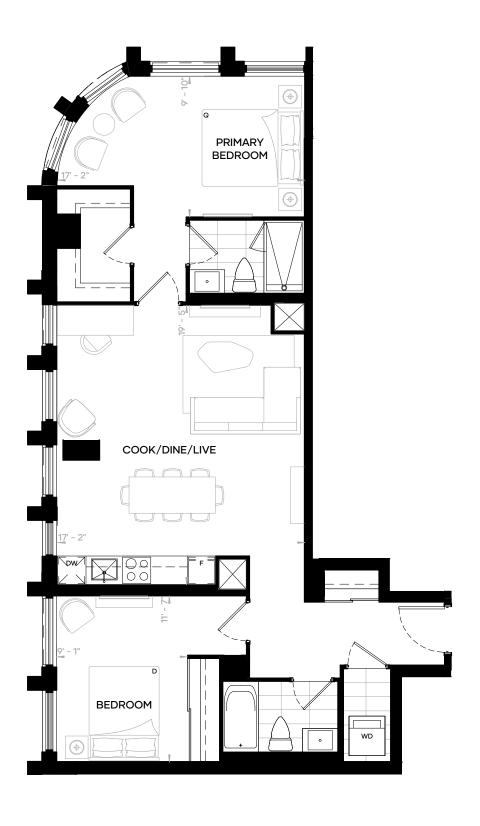


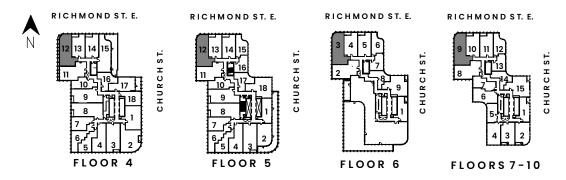




Residence 2N

Floors 4-10 2 Bedrooms 2 Baths 1,020 Sf



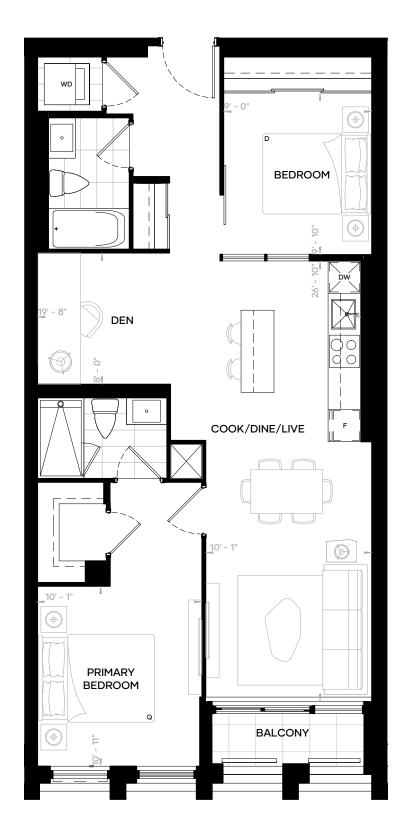


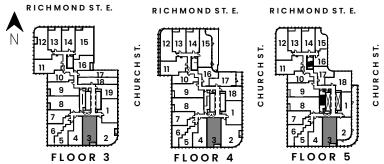


Residence 2A+D

Floors 3-5 2 Bedrooms + Den 2 Baths 930 Sf

Balcony 50 Sf








Residence 2B+D(BF)

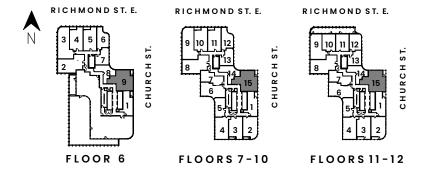
Floors 6-12 2 Bedrooms + Den 2 Baths 940 Sf

Balcony 30 Sf





BALCONY & STEP AT FLOOR 6

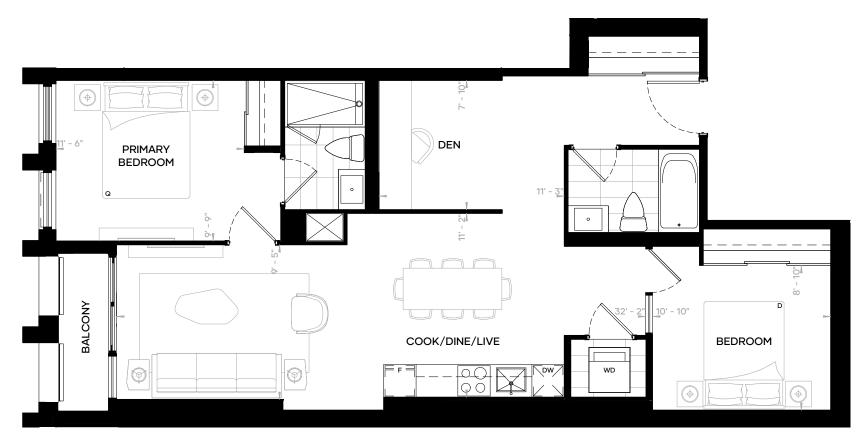


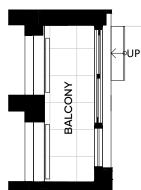


Residence 2C+D

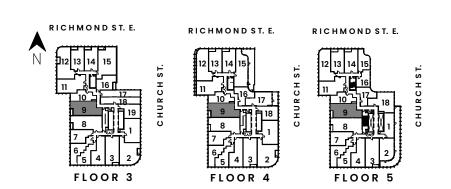
Floors 3-5 2 Bedrooms + Den 2 Baths 945 Sf

Balcony 25 Sf





BALCONY & STEP AT FLOOR 3

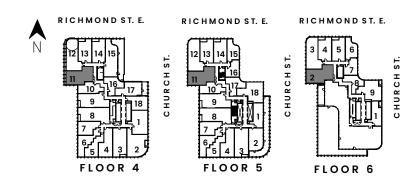




Residence 2D+D(BF)

Floors 4-6 2 Bedrooms + Den 2 Baths 945 Sf



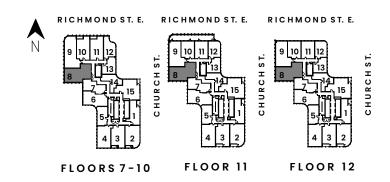




Residence 2E+D(BF)

Floors 7-12 2 Bedrooms + Den 2 Baths 945 Sf

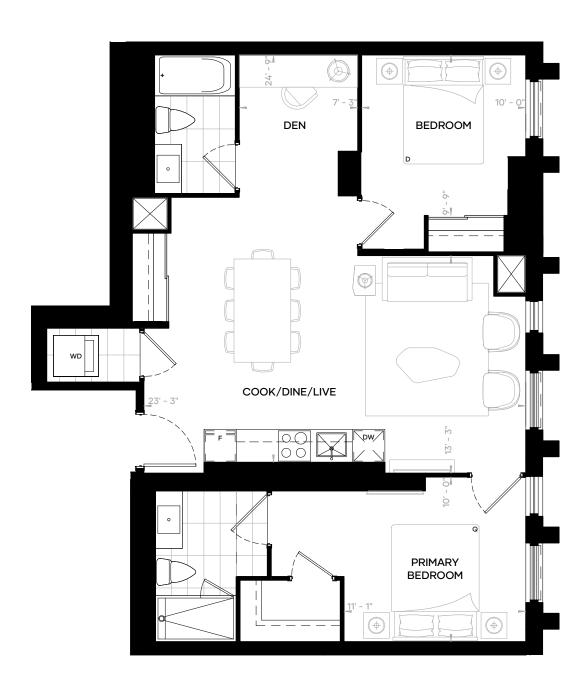


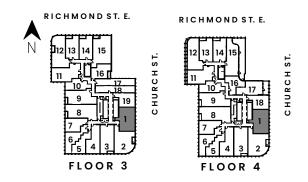




Residence 2F+D(BF)

Floors 3-4 2 Bedrooms + Den 2 Baths 960 Sf

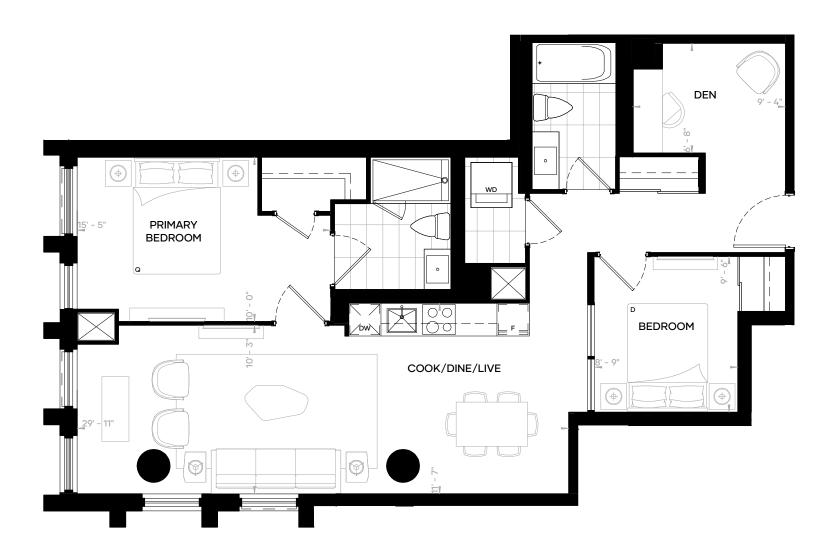






Residence 2H+D(BF)

Floor 3 2 Bedrooms + Den 2 Baths 1,015 Sf



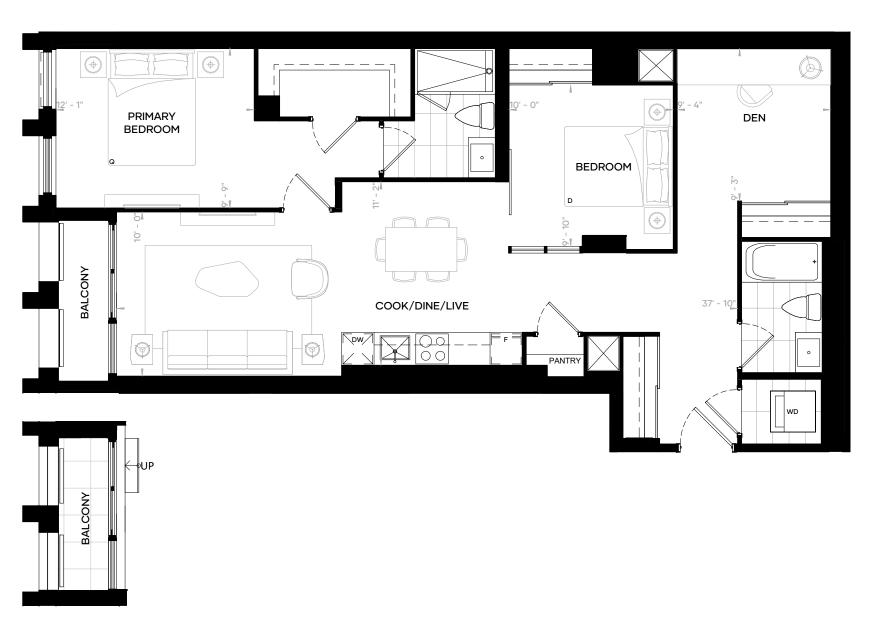




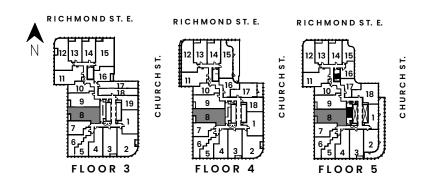
Residence 2J+D

Floors 3-5 2 Bedrooms + Den 2 Baths 1,055 Sf

Balcony 25 Sf



BALCONY & STEP AT FLOOR 3

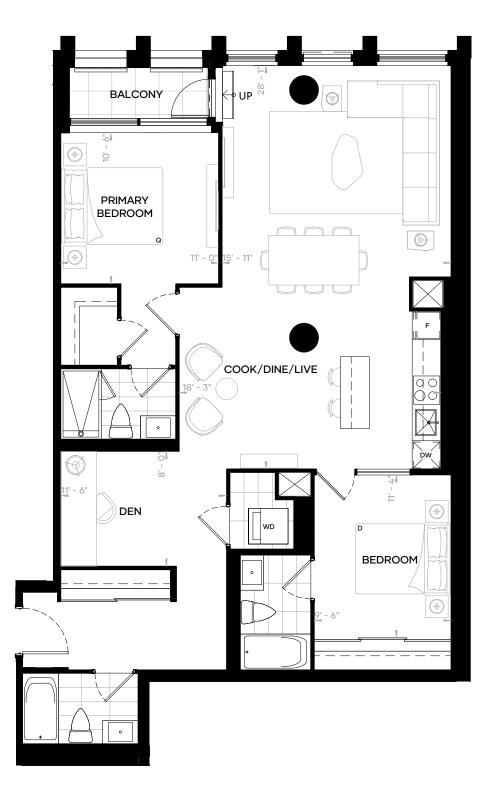


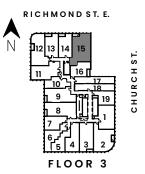
Any and all sizes and/or specifications are expressly subject to change without notice, and any stated areas and/or dimensions shown on any floorplan are approximate only, and are subject to normal construction variances. Actual usable floor space may vary from any stated or depicted floor area, and any floor area calculations so stipulated shall be measured or determined in accordance with the Home Construction Regulatory Authority's directive (namely, from the centre line of any demising or party wall(s) separating one dwelling unit from another, to the exterior surface of all exterior walls, and to the exterior surface of the corridor wall enclosing and abutting the dwelling unit, less any areas that are open from one floor to the next that are not associated with stairs, and shall exclude any balcony or terrace area appurtenant thereto). The layout of the suite may be reversed depending on the location of the unit within the project. Any furniture depicted is for illustration purposes only, and does not necessarily reflect the electrical plan of the unit. The exterior windows of this Condominium (including glass balcony railings, if any) on any or all of the levels of this Condominium (particularly the windows situate directly above any open landscaped terrace or other landscaped area) may contain or comprise special bird-friendly glazing. All illustrations are reflective of the artist's concept only. E. & O. E. [2022–01–14].



Residence 2K+D

Floor 3 2 Bedrooms + Den 3 Baths 1,295 Sf

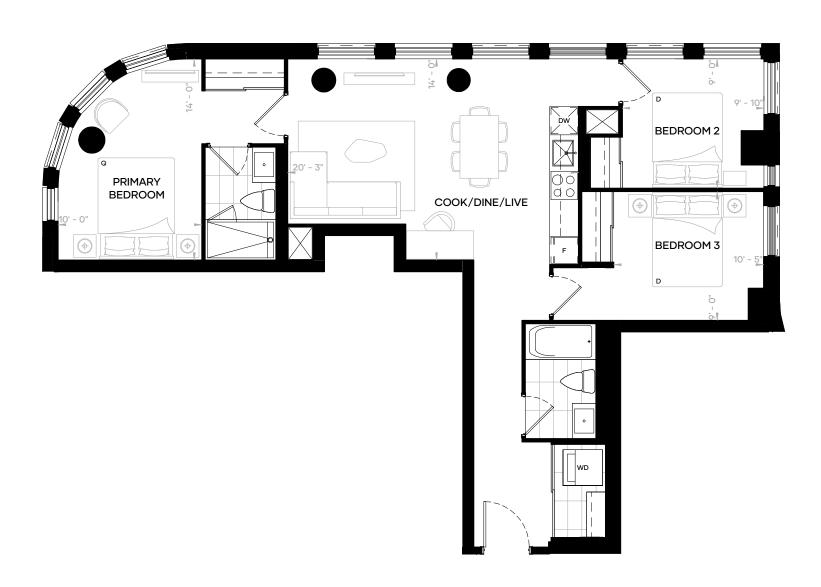






Residence 3A

Floors 14-40 3 Bedrooms 2 Baths 995 Sf





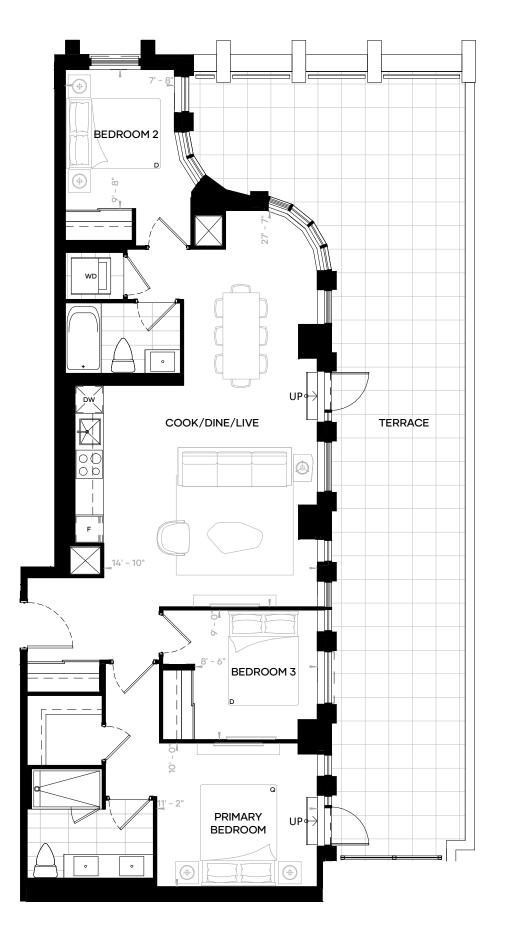
FLOORS 14 - 40



Residence 3B

Floor 4 3 Bedrooms 2 Baths 1,095 Sf

Terrace 585 Sf



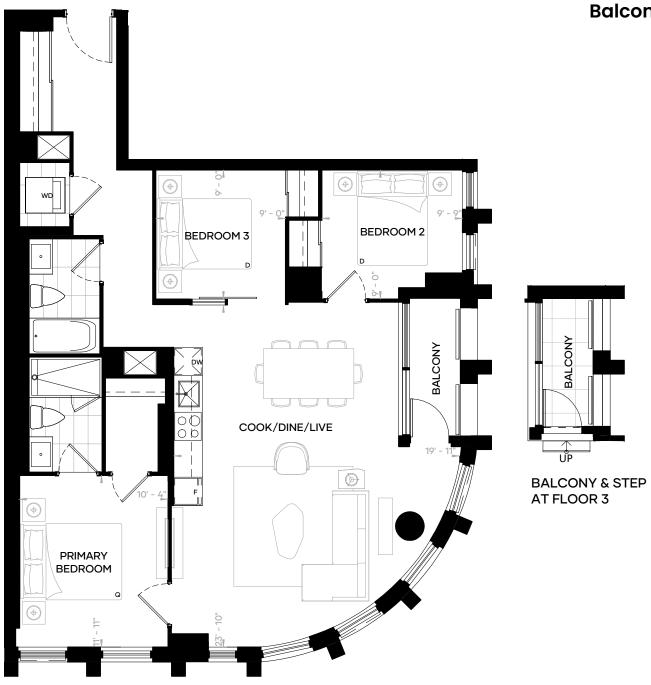


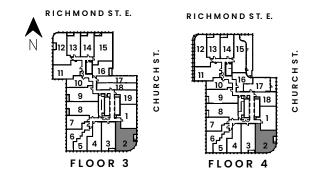
CHURCH ST.



Residence 3C

Floors 3-4 3 Bedrooms 2 Baths 1,100 Sf

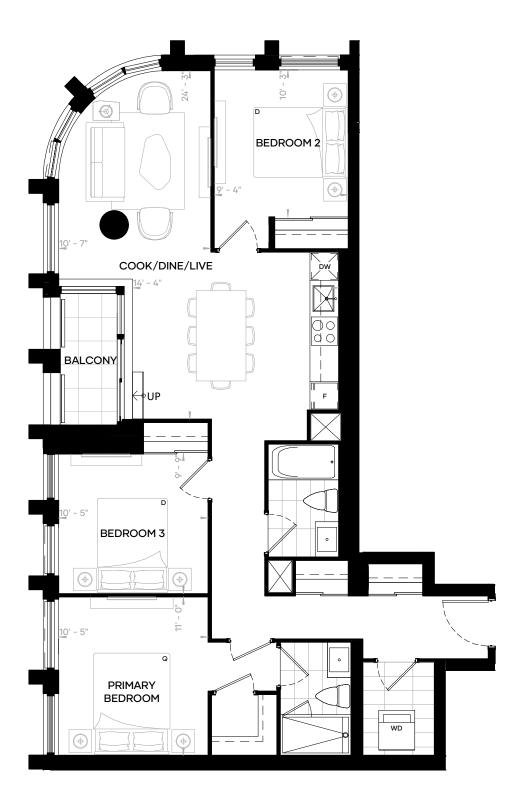


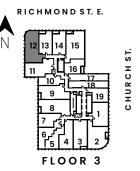




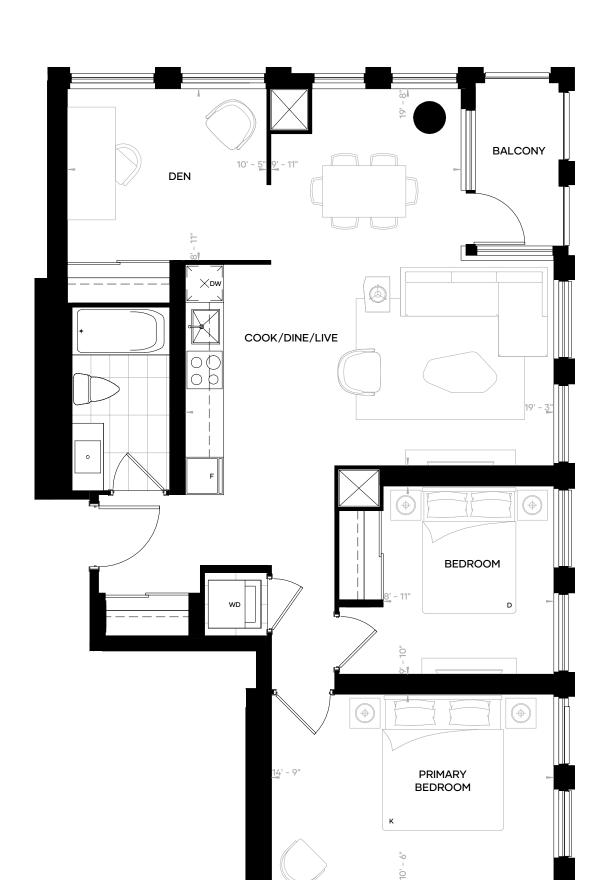
Residence 3D

Floor 3 3 Bedrooms 2 Baths 1,110 Sf









Penthouse 2A+D

Floor 41 2 Bedrooms + Den 2 Baths 1,100 Sf

Balcony 35 Sf



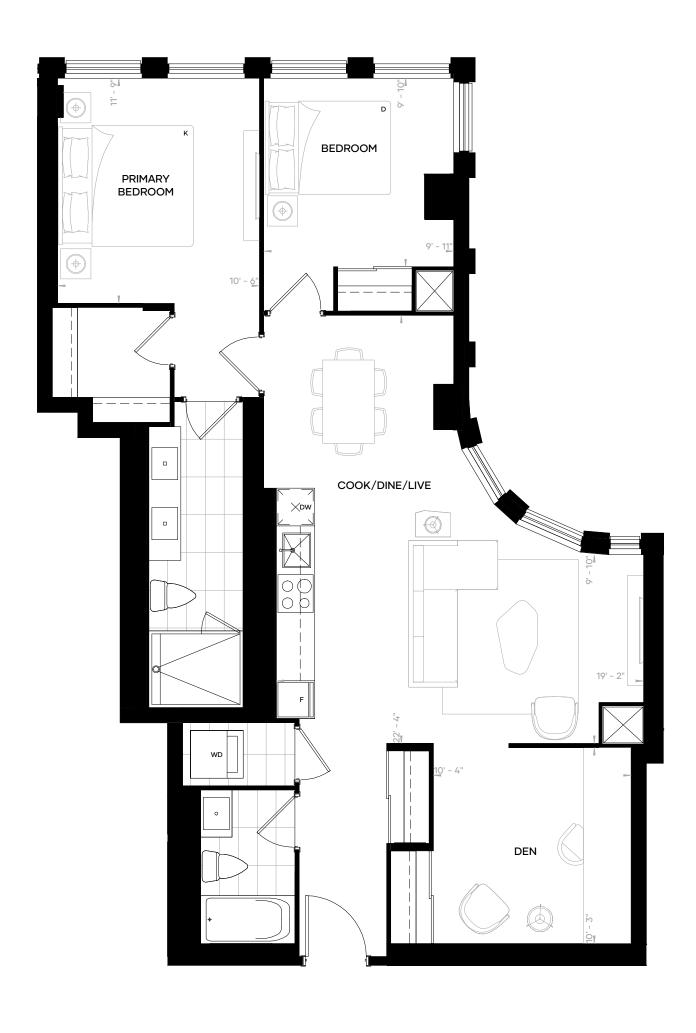


FLOOR 41



Penthouse 2B+D

Floors 41-42 2 Bedrooms + Den 2 Baths 1,120 Sf

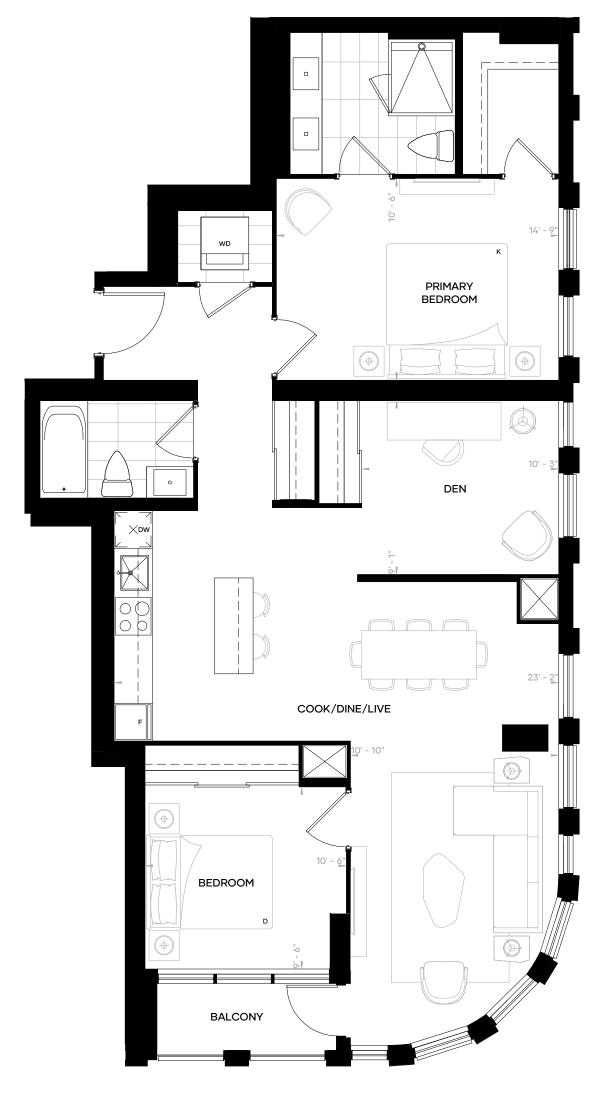


RICHMOND ST. E.





CHURCH X RICHMOND



Penthouse 2C+D

Floor 41 2 Bedrooms + Den 2 Baths 1,190 Sf

Balcony 30 Sf





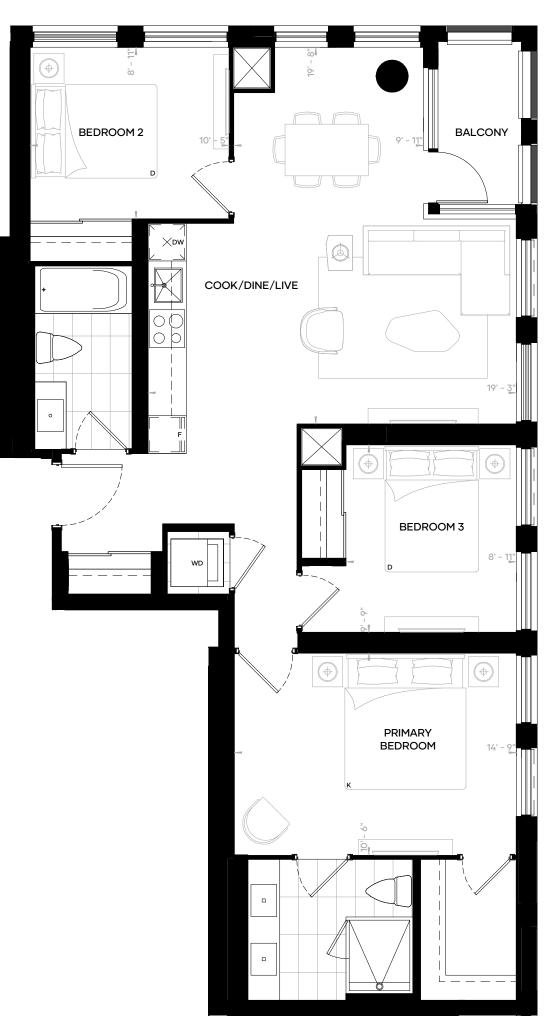
FLOOR 41



Penthouse 3A

Floors 42-45 3 Bedrooms 2 Baths 1,100 Sf

Balcony 35 Sf



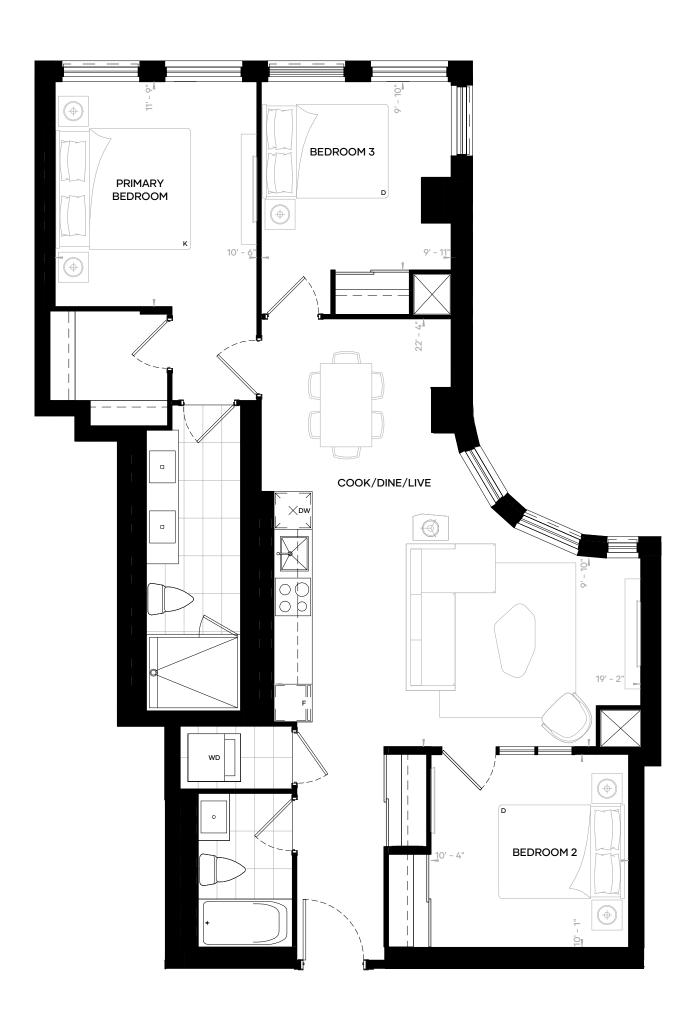
Any and all sizes and/or specifications are expressly subject to change without notice, and any stated areas and/or dimensions shown on any floorplan are approximate only, and are subject to normal construction variances. Actual usable floor space may vary from any stated or depicted floor area, and any floor area calculations so stipulated shall be measured or determined in accordance with the Home Construction Regulatory Authority's directive (namely, from the centre line of any demising or party wall(s) separating one dwelling unit from another, to the exterior surface of all exterior walls, and to the exterior surface of the corridor wall enclosing and abutting the dwelling unit, less any areas that are open from one floor to the next that are not associated with stairs, and shall exclude any balcony or terrace area appurtenant thereto). The layout of the suite may be reversed depending on the location of the unit within the project. Any furniture depicted is for illustration purposes only, and does not necessarily reflect the electrical plan of the unit. The exterior windows of this Condominium (including glass balcony railings, if any) on any or all of the levels of this Condominium (particularly the windows situate directly above any open landscaped terrace or other landscaped area) may contain or comprise special bird-friendly glazing. All illustrations are reflective of the artist's concept only. E. & O. E. [2022-01-14].





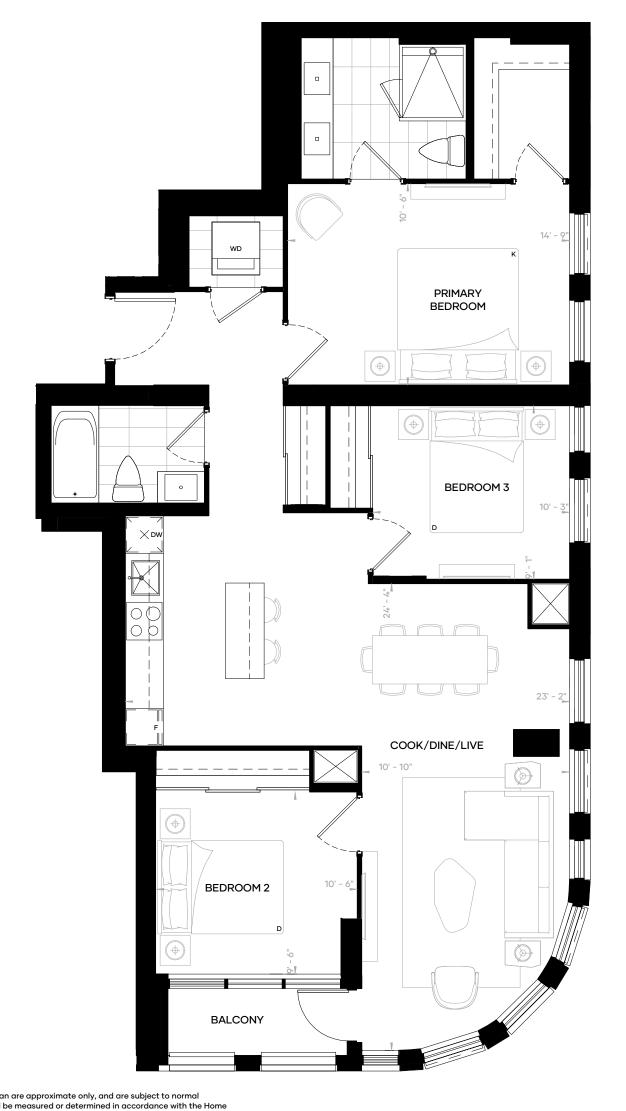
Penthouse 3B

Floors 43-45 3 Bedrooms 2 Baths 1,120 Sf





CHURCH X RICHMOND



Penthouse 3C

Floors 42-45 3 Bedrooms 2 Baths 1,190 Sf

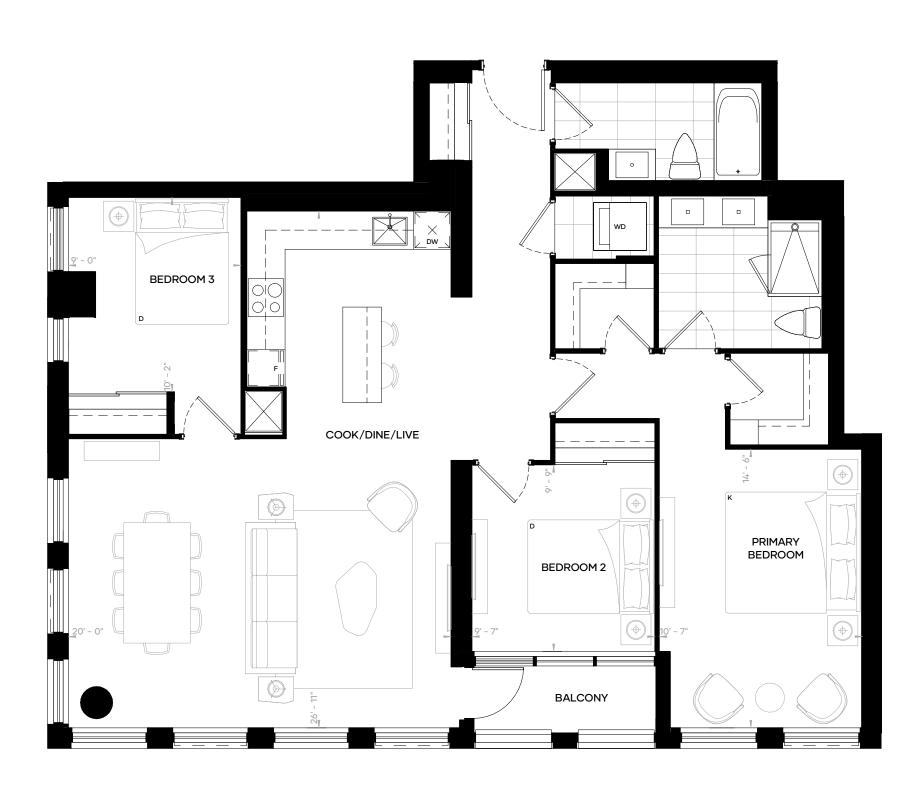






Penthouse 3D

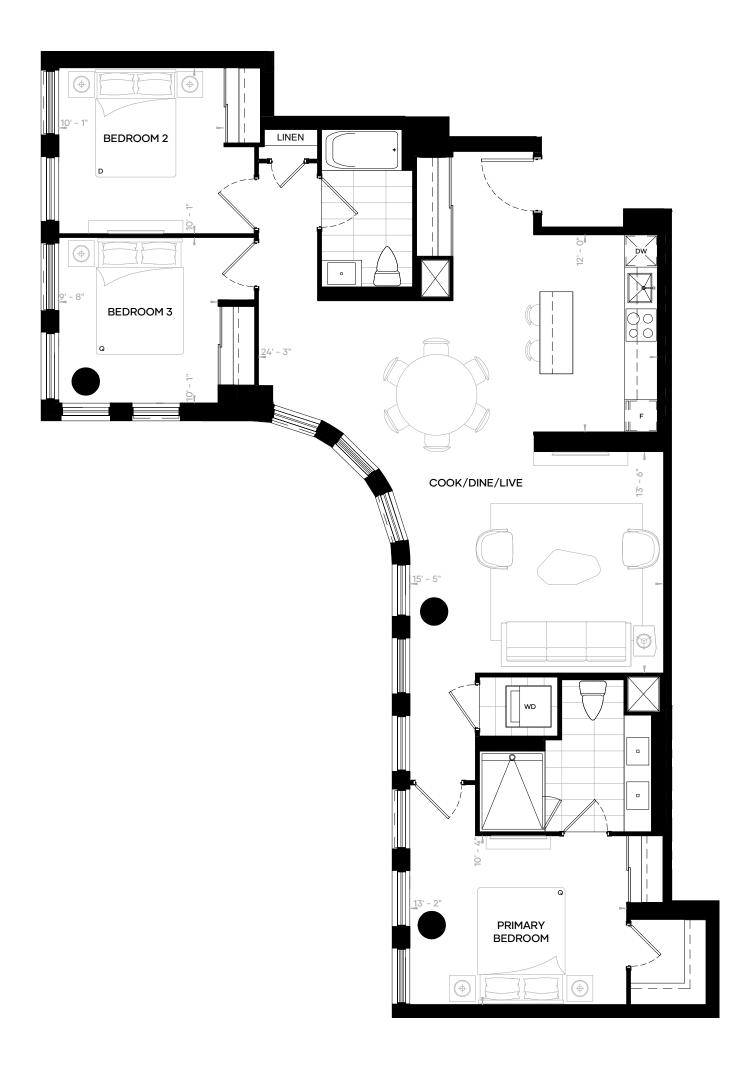
Floors 41-45 3 Bedrooms 2 Baths 1,290 Sf





Penthouse 3E(BF)

Floors 41-45 3 Bedrooms 2 Baths 1,345 Sf



RICHMOND ST. E.

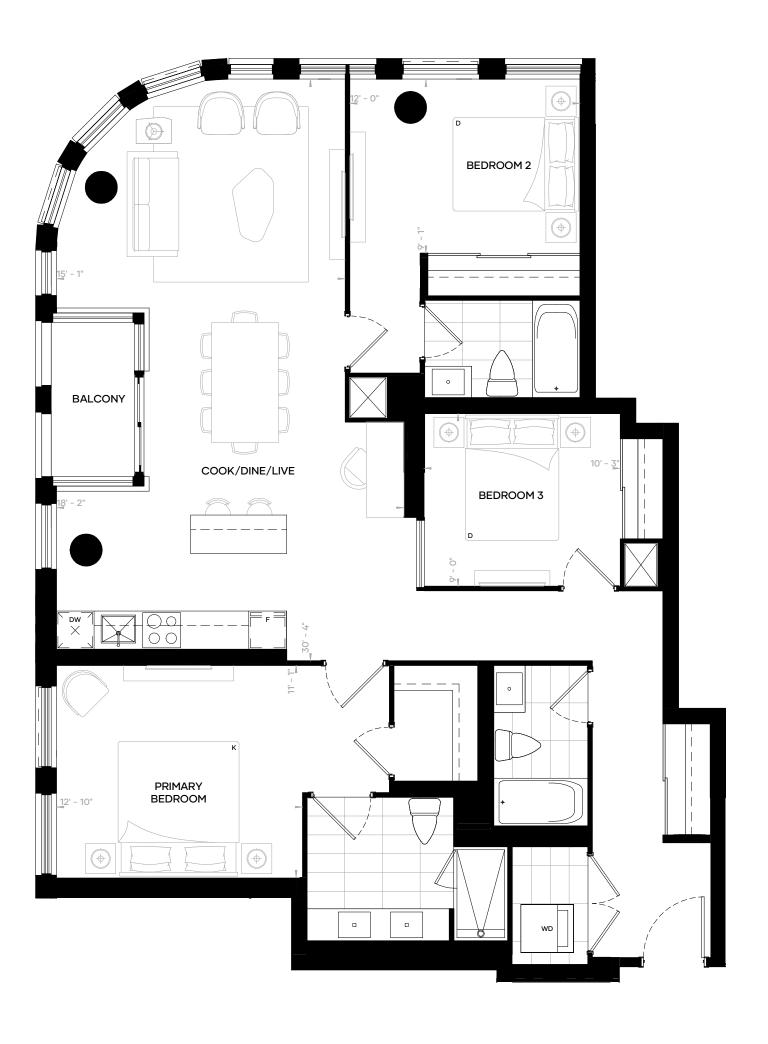




Penthouse 3F(BF)

Floors 41-45 3 Bedrooms 3 Baths 1,400 Sf

Balcony 40Sf





FLOORS 41-45